A community where all can achieve optimal health



Danielle Pettit-Majewski, Director

12/21/21

The Johnson County Public Health Food Safety Program continually works to meet the nine standards that make up the Voluntary National Retail Food Regulatory Program Standards, to provide the highest quality of service. Retail Food Program Standard 7 applies to industry and community outreach activities utilized by a regulatory program to solicit input. From this standard, the Food Program wishes to enhance communication and relationships with industry and consumers alike and to use the input to improve the food safety program.


The last community/industry survey was conducted in 2016 and three projects were developed and carried out based on the survey comments and results. The results of this survey have been compared to those from the 2016 survey to see if additional improvement projects are needed, or if past projects need to be re-evaluated. Look for future social media posts from the Food Program for updates on how the public's input has implemented.

Q3 - Do you view food inspections as a valuable service?



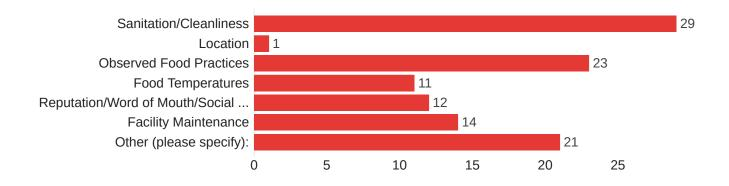
Field		Choice Cour	nt
Yes		97.60% 61	1
No		2.40% 1	5
Tota	al	62	6

Q4 - Do you feel safe eating at Johnson County restaurants?



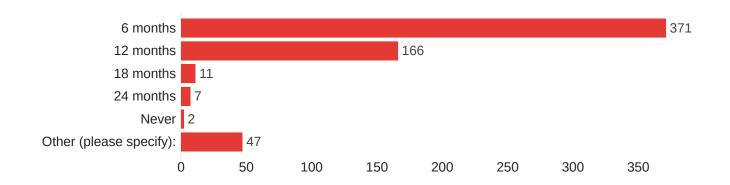
F	Field	Choice Co	ount
	Yes	92.17%	577
	No	7.83%	49
	Total		626

Q5 - Please select the reason(s) that you do not feel safe eating at a Johnson County restaurant.



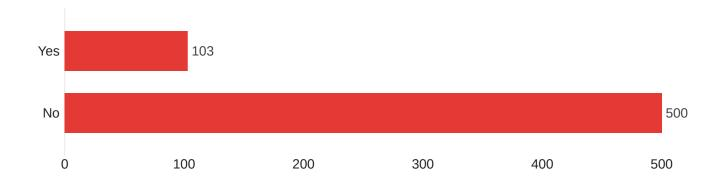
Field	
Sanitation/Cleanliness	26.13% 29
Location	0.90% 1
Observed Food Practices	20.72% 23
Food Temperatures	9.91% 11
Reputation/Word of Mouth/Social Media	10.81% 12
Facility Maintenance	12.61% 14
Other (please specify):	18.92% 21
Total	111

Q6 - How often do you feel a restaurant should be inspected?



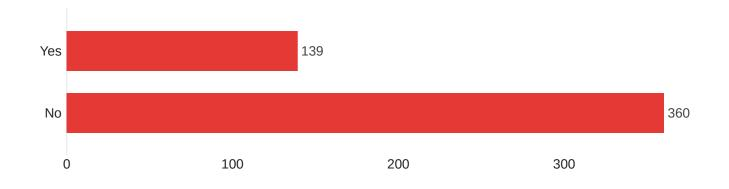
Field	Choice Count
6 months	61.42% 371
12 months	27.48% 166
18 months	1.82% 11
24 months	1.16% 7
Never	0.33% 2
Other (please specify):	7.78% 47
Total	604

Q7 - In the past year, do you suspect you have become ill eating at a Johnson County restaurant?



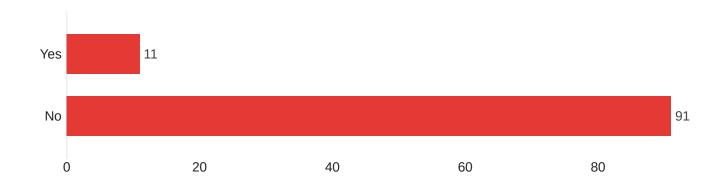
Field	Ch	noice C	Count
Yes	17.	08%	103
No	82.5	92%	500
Tota			603

Q8 - Do you know where to report suspected foodborne illness information?



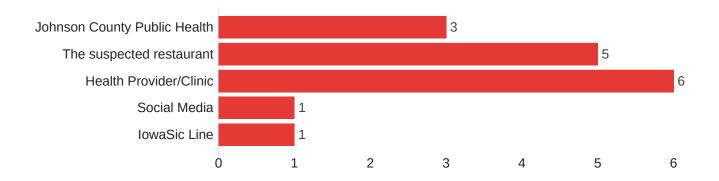
Fiel	d .	Choice (Count
`	⁄es	27.86%	139
1	lo	72.14%	360
٦	otal		499

Q9 - Did you report the suspected foodborne illness?



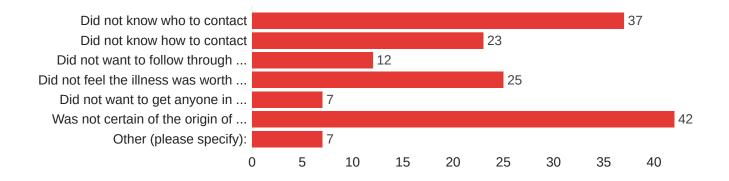
Field	Choice Cor	unt
Yes	10.78%	11
No	89.22%	91
Total	1	102

Q10 - I reported my suspected illness to:



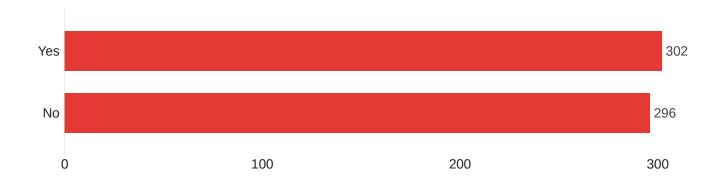
Field	
Johnson County Public Health	18.75% 3
The suspected restaurant	31.25% 5
Health Provider/Clinic	37.50% 6
Social Media	6.25% 1
IowaSic Line	6.25% 1
Total	16

Q11 - Choose the best answer as to why you did not report your suspected illness:



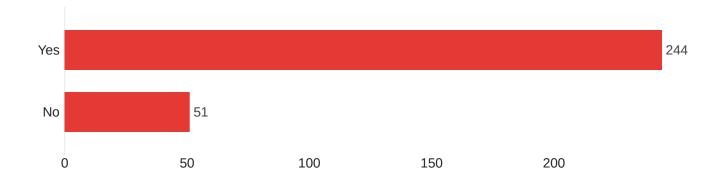
Field	Choice Count
Did not know who to contact	24.18% 37
Did not know how to contact	15.03% 23
Did not want to follow through with the reporting process	7.84% 12
Did not feel the illness was worth reporting	16.34% 25
Did not want to get anyone in trouble	4.58% 7
Was not certain of the origin of the illness	27.45% 42
Other (please specify):	4.58% 7
Total	153

Q13 - Have you ever viewed a restaurant inspection report?



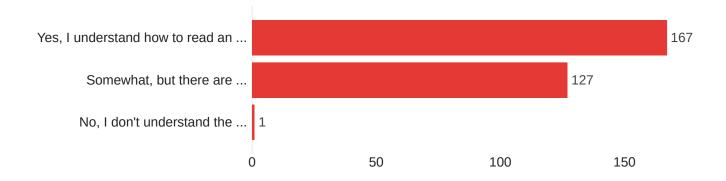
F	Field	Choice C	ount
	Yes	50.50%	302
	No	49.50%	296
	Total		598

Q14 - Has viewing a restaurant report impacted your decision to eat at a restaurant in Johnson County?



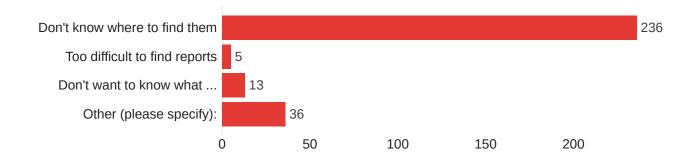
ount	Choice Co	Field
244	82.71%	Yes
51	17.29%	No
295		Total

Q52 - Do you have a general understanding of what is presented when reviewing an inspection report?



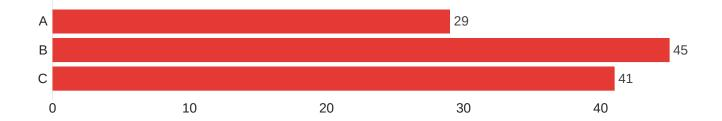
Field	Choice Count
Yes, I understand how to read an inspection report	56.61% 167
Somewhat, but there are sections I don't fully understand	43.05% 127
No, I don't understand the reports I view	0.34% 1
Total	295


Q51 - Which of the following best describes the reason you don't read inspection reports:



Field	Choice Count
Don't know where to find them	81.38% 236
Too difficult to find reports	1.72% 5
Don't want to know what violations may have been observed	4.48% 13
Other (please specify):	12.41% 36
Total	290

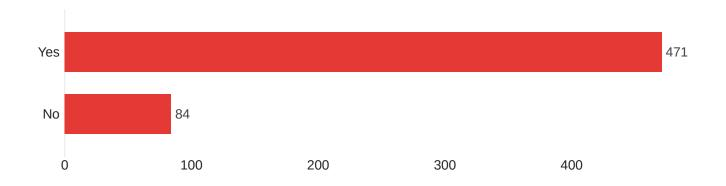
Q53 - Which of the following sections (A, B, C) are unclear when you view an inspection report?





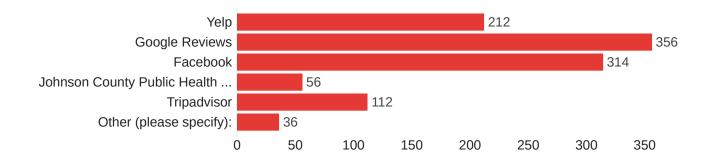
Field		Choice C	ount
Α		25.22%	29
В		39.13%	45
С		35.65%	41
То	ptal		115

Q15 - Do you use online websites/apps to determine where to eat?



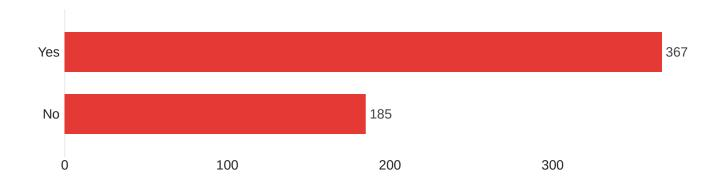
Field	Choice Count
Yes	84.86% 471
No	15.14% 84
Total	555

Q16 - Select the services that you use to determine where to eat:



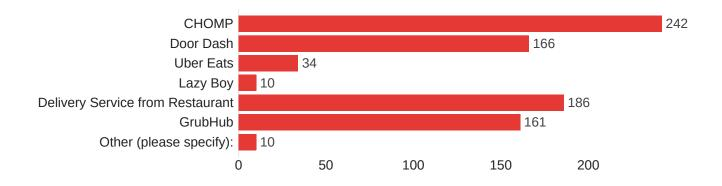
Field	Choice Count
Yelp	19.52% 212
Google Reviews	32.78% 356
Facebook	28.91% 314
Johnson County Public Health Inspection Reports	5.16% 56
Tripadvisor	10.31% 112
Other (please specify):	3.31% 36
Total	1086

Q17 - Have you used a delivery service in the past year?



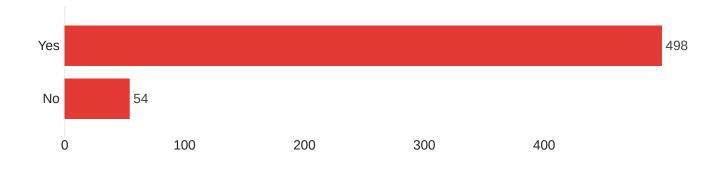
Field	Choice Count
Yes	66.49% 367
No	33.51% 185
Total	552

Q18 - What type of delivery service have you used in the past year (select all):



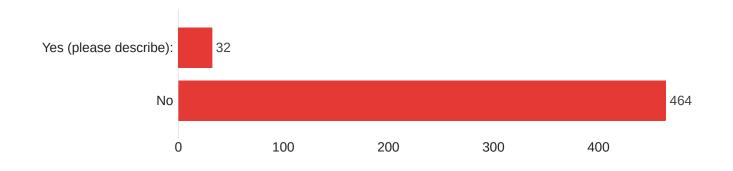
Field	Choice Count
CHOMP	29.91% 242
Door Dash	20.52% 166
Uber Eats	4.20% 34
Lazy Boy	1.24% 10
Delivery Service from Restaurant	22.99% 186
GrubHub	19.90% 161
Other (please specify):	1.24% 10
Total	809

Q19 - Have you ordered to-go meals from any Johnson County restaurant(s)?



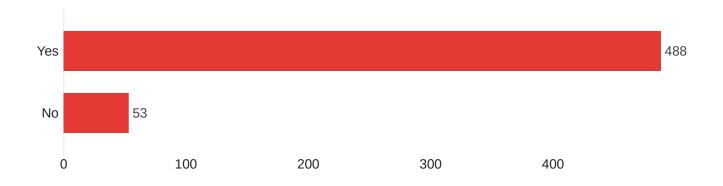
Choice Count
90.22% 498
9.78% 54
552

Q21 - Do you feel there were issues related to food safety after receiving the food?



Field	Choice Count
Yes (please describe):	6.45% 32
No	93.55% 464
Total	496
Yes (please describe): - Text	

Q23 - Would you like to see Johnson County restaurants participate in a voluntary Partner in Food Safety program with Johnson County Public Health? NOTE: This program would be new to Johnson County and enrollment would be completely voluntary. Restaurants that meet the requirements would be provided documentation to post publicly showing processes are in place leading to Active Managerial Control as it relates to food safety.



Field	Choice Count
Yes	90.20% 488
No	9.80% 53
Total	541