

#### JCAS CALLS FOR SERVICE BY FISCAL YEAR



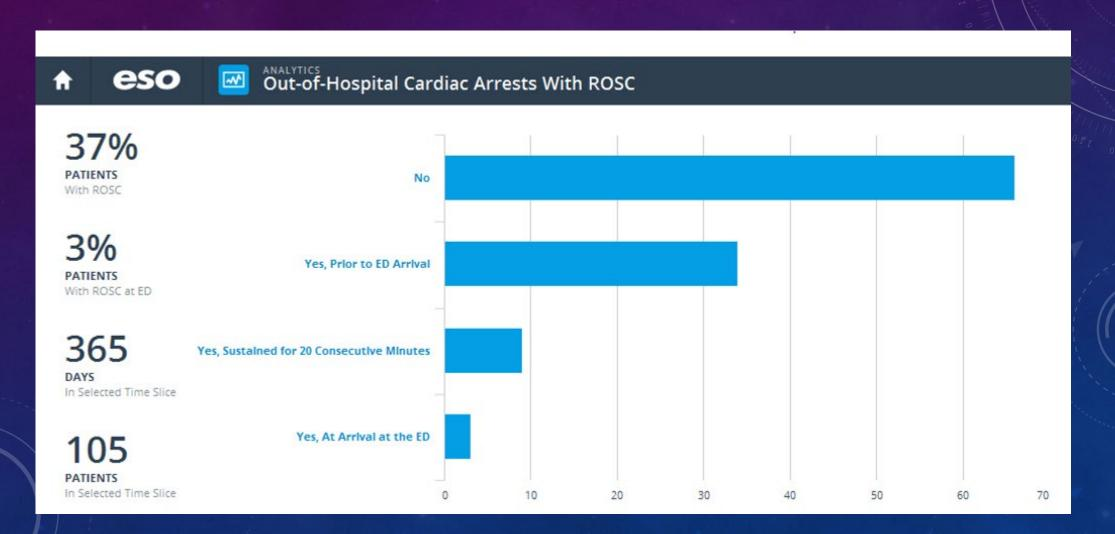
#### JCAS - EXPENSE AND REVENUE

	Expense	Revenue	County Support
Fiscal Year 2019	\$4,457,045	\$3,211,241	\$1,245,804
Fiscal Year 2020	\$5,181,991	\$4,755,036	\$426,955
Fiscal Year 2021	\$5,186,749	\$4,836,360	\$350,389

#### OPERATIONAL AND STAFFING UPDATE

- Executive Summary-Determined vital need for additional staffing resulting in addition of 4.0 FTE
- Accreditation application complete- awaiting site visit
- 2021 Strategic Plan complete incorporating staff input from SWOT analyses

# CARDIAC ARREST AND RETURN OF SPONTANEOUS CIRCULATION



### CARDIAC ARREST AND RETURN OF SPONTANEOUS

CIRCULATION

#### JCAS has a higher than national average for:

- Survival to discharge
- Survival with good/moderate neurologic outcome
- Increased % of cardiac arrests with ROSC upon arrival to ED

#### **CARES Summary Report**

Demographic and Survival Characteristics of OHC

	Johnson County	National
	Ambulance Service	
Data	N=58	N=92551
Age	N=58	N=92482
Mean	52.6	62.2
Median	56.5	65.0
Gender (%) Female	N=58 18 (31.0)	N=92526 35047 (37.9)
Male	40 (69.0)	57478 (62.1)
Race (%)	N=58	N=92432
American-Indian/Alaskan	0 (0.0)	319 (0.3)
Asian Black/African-American	1 (1.7) 13 (22.4)	2022 (2.2) 21795 (23.6)
Hispanic/Latino	1 (1.7)	7258 (7.9)
Native Hawaiian/Pacific Islander White	0 (0.0) 41 (70.7)	427 (0.5) 45886 (49.6)
Unknown	2 (3.4)	14725 (15.9)
Location of Arrest (%)	N=58	N=92510
Home/Residence	39 (67.2)	67972 (73.5)
Nursing Home Public Setting	0 (0.0)	10002(10.8)
Arrest witnessed (%)	19 (32.8) N=58	14536 (15.7) N=92548
Bystander Witnessed	22 (37.9)	34314 (37.1)
Witnessed by 911 Responder	4 (6.9)	12076 (13.0)
Unwitnessed	32 (55.2)	46155 (49.9)
Who Initiated CPR? (%) Not Applicable	N=58 0 (0.0)	N=92453 86 (0.1)
Bystander	30 (51.7)	37707 (40.8)
First Responder	20 (34.5)	25144 (27.2)
Emergency Medical Services (EMS)	8 (13.8)	29516 (31.9)
Was an AED applied prior to EMS arrival? (%) Yes	N=58 42 (72.4)	N=92515 24155 (26.1)
No	16 (27.6)	24155 (26.1) 68360 (73.9)
Who first applied automated external defibrillator? (%)	N=42	N=24059
Bystander	7 (16.7)	5392 (22.4)
First Responder	35 (83.3)	18665 (77.6)
Who first defibriliated the patient?* (%) Not Applicable	N=58 37 (63.8)	N=91449 65669 (71.8)
Bystander	2 (3.4)	1214 (1.3)
First Responder	9 (15.5)	4615 (5.0)
Responding EMS Personnel	10 (17.2) N=58	19951 (21.8) N=92446
First Arrest Rhythm (%) Vfib/Vtach/Unknown Shockable Rhythm	N-56 14 (24.1)	15096 (16.3)
Asystole	25 (43.1)	49861 (53.9)
Idioventricular/PEA	12 (20.7)	20663 (22.4)
Unknown Unshockable Rhythm Sustained ROSC (%)	7 (12.1) N=58	6826 (7.4) N=91710
Yes	20 (34.5)	25156 (27.4)
No	38 (65.5)	66554 (72.6)
Was hypothermia care provided in the field? (%)	N=58	N=92498
Yes No	0 (0.0) 58 (100.0)	3546 (3.8) 88952 (96.2)
Pre-hospital Outcome (%)	N=58	N=92552
Pronounced in the Field	15 (25.9)	39184 (42.3)
Pronounced in ED	4 (6.9)	11113 (12.0)
Ongoing Resuscitation in ED	39 (67.2)	42255 (45.7)
Overall Survival (%) Overall Survival to Hospital Admission	N=58 20 (34.5)	N=92552 17455 (18.9)
Overall Survival to Hospital Discharge	7 (12.1)	6326 (6.8)
With Good or Moderate Cerebral Performance	5 (8.6)	4947 (5.3)
Missing hospital outcome	0	9557
Utstein' Survival (%)	N=6 50.0%	N=8831 22.3%
Utstein Bystanders Survival (%)	N=4	N=5276
	75.0%	24.6%

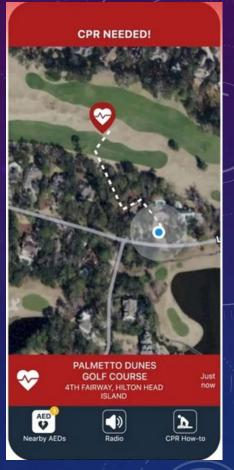
#### PULSE POINT

Community partnership

**Emergency Response** 

Civic engagement





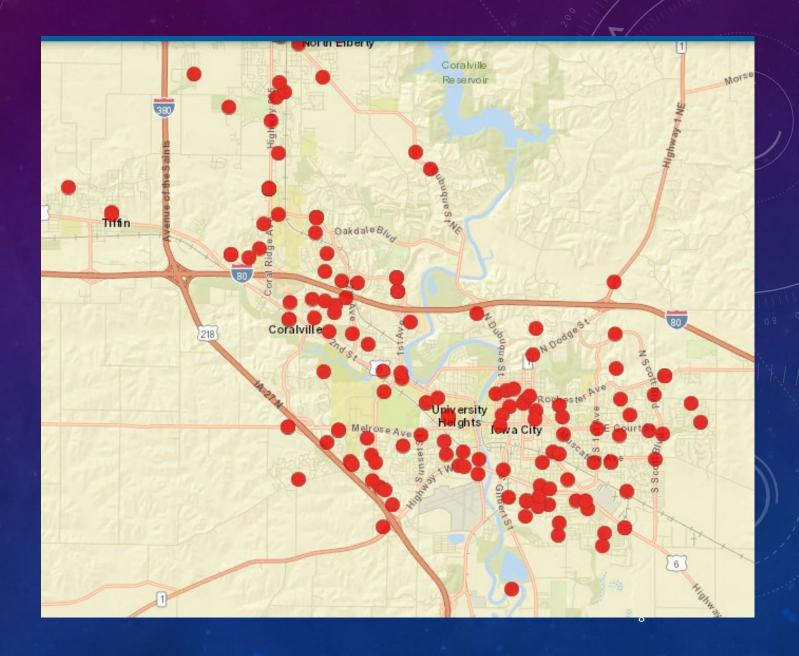


Resuscitation

Arrest Care

# CARDIAC ARREST LOCATIONS

Work with Kerber Heart
 Safe Community
 Campaign and local
 communities to
 determine best
 placement of 20 AEDs

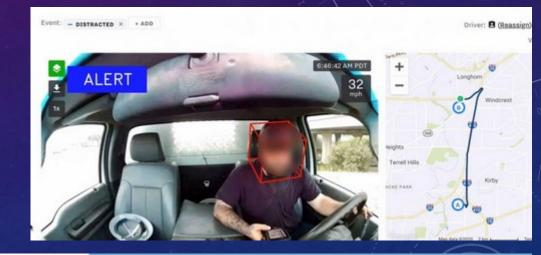


#### SAMSARA- FLEET SAFETY PROGRAM

90%
OF SAMSARA CUSTOMERS
HAVE IMPROVED SAFETY
WITHIN THEIR FLEET

Improved fleet safety

Incident exoneration





### POLICY AND PROCEDURE UPDATES

 Revised policies in format consistent with accreditation

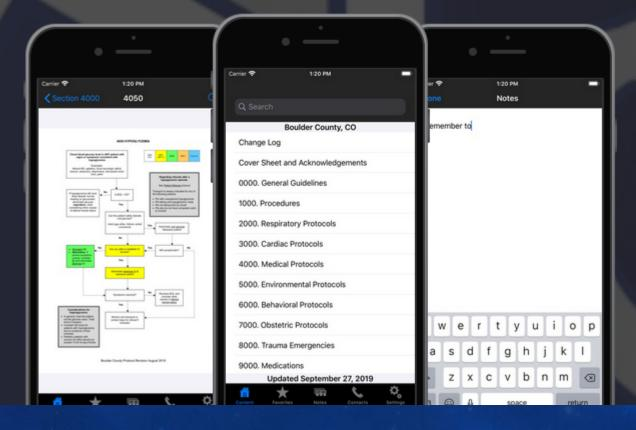
Easy to access policies and protocols

Paramedic Protocol Provider provides quick offline access to over 350 field treatment protocols from the USA and Canada



#### Paramedic Protocol Provider


by Acid Remap LLC



### "MOBILE" INTEGRATED HEALTHCARE

GuideLink Center

 Mobile vaccine clinics – Johnson County Public Health partnership





### WELLNESS AND RETENTION

Partnering with PBA Consulting on a customized wellness program

 Departments with wellness programs result in employees using fewer sick days, increased morale, improved community relations, reductions in compassion fatigue and burnout, decreased health problems, among many other benefits.

### BE AN ACTIVE BYSTANDER

Acknowledge the situation.

Consider your options.

Take action.



-MENTORSHIP
-PRECEPTOR (FTO)
-PEER SUPPORT





Enhancement of the orientation process

Employee retention and wellness



#### COMMUNITY OUTREACH

- Juneteenth Celebration
- Student interns (City & West HS)
- MLK day parade
- IC Youth Job Fair (virtual)
- KCC EMS Career day
- 4<sup>th</sup> Annual Help Heal Hunger Food Drive
- Johnson County Fair





#### NEW FACES

























